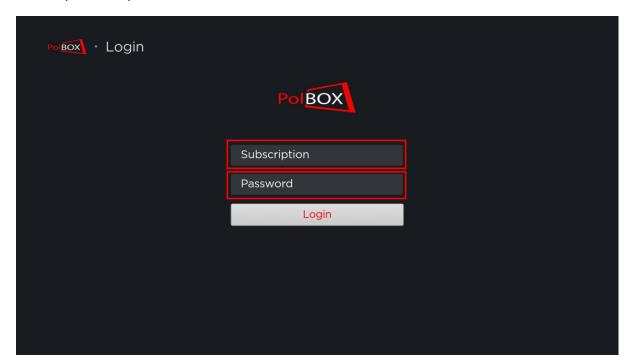
Express Payment Without Logging In is a fast and secure way to extend your subscription in just a few steps directly within the app, without requiring any additional authorization.

Technical Requirements

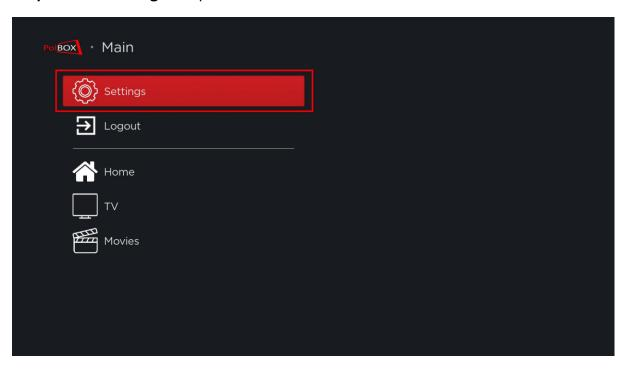
- A Roku device with the PolBox.TV app installed and updated to the latest version.
- Active internet connection.
- A smartphone or other device to scan QR codes.

How to make Express Payment Without Logging In on Roku

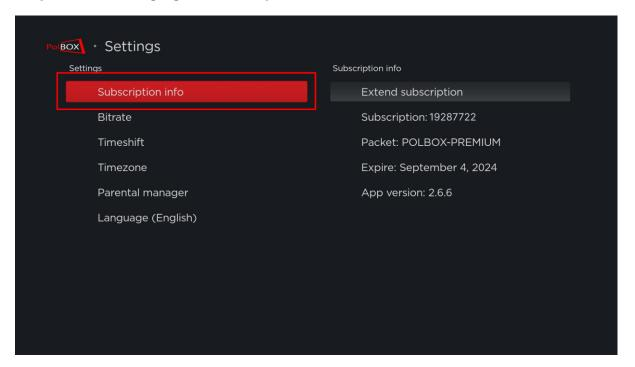
Step 1: Log in to the PolBox.TV app on your Roku device. If you are already logged in, you can skip this step.



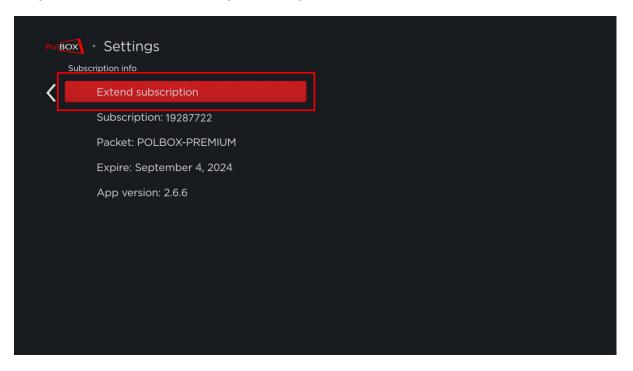
Step 2: Go to Settings and press OK.



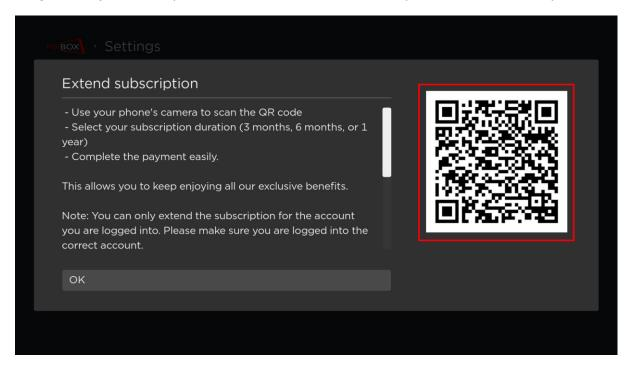
Step 3: In the settings, go to **Subscription Info**.



Step 4: Select Extend Subscription and press OK.

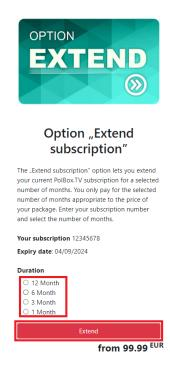


Step 5: Use your smartphone to scan the QR code and tap the scanned link to proceed.

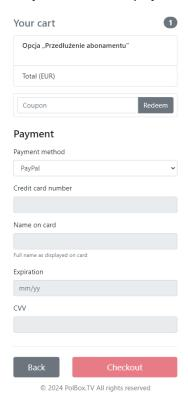


Note: Make sure your device is connected to the internet to complete the payment process.

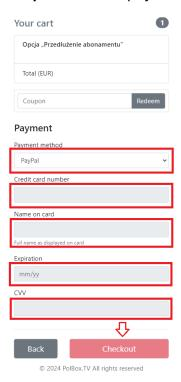
Step 6: Make sure the subscription details are correct, select the subscription extension duration and tap **Extend**.



Step 7: Select the payment method.



Step 8: Enter the payment details as required for the selected method and tap Checkout.



Note. If you do not see the **Extend Subscription** option, it's currently unavailable. Please try again later or contact customer support for help.

