
Express Payment Without Logging In is a fast and secure way to extend your subscription in just a few steps directly within the app, without requiring any additional authorization.

Technical Requirements

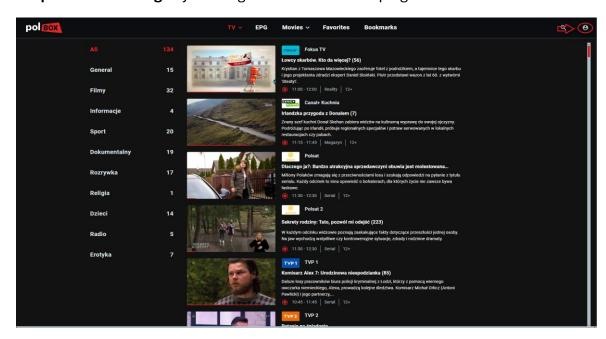
• A computer with the PolBox.TV app open or access to the browser version at https://player.polbox.tv.

How to make an anonymous payment on PC

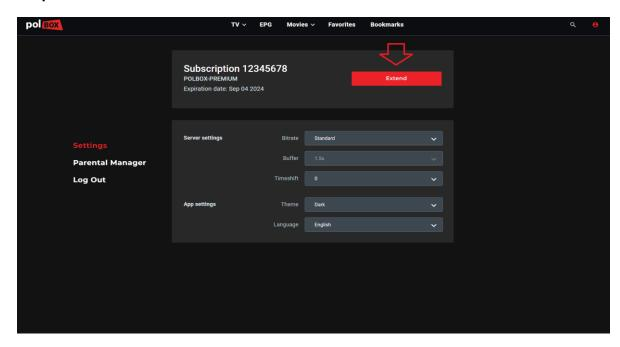
Step 1. Log in to the PolBox.TV app. If you are already logged in, you can skip this step.



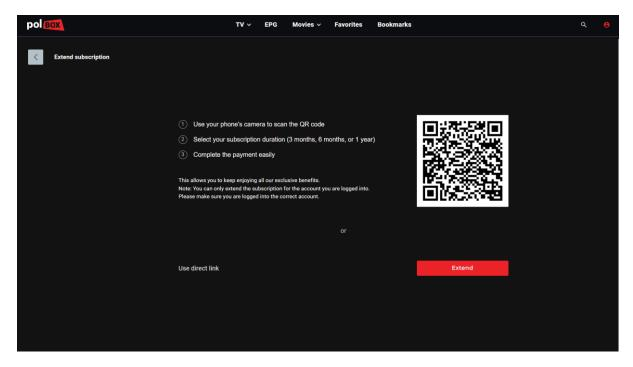
Step 2: Go to **Settings** by clicking the button in the top right corner of the screen.



Step 3: Click the Extend button if it's available.



Step 4: Choose the payment method that is most convenient for you:

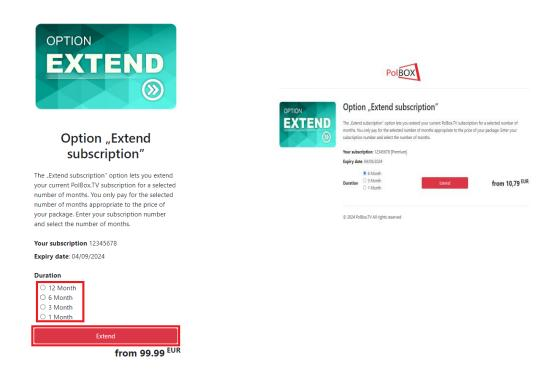


Step 5. Tap **Extend** to proceed with the extension in your PC browser if you chose the first option. Otherwise, use your smartphone to scan the QR code and tap the scanned link to proceed.

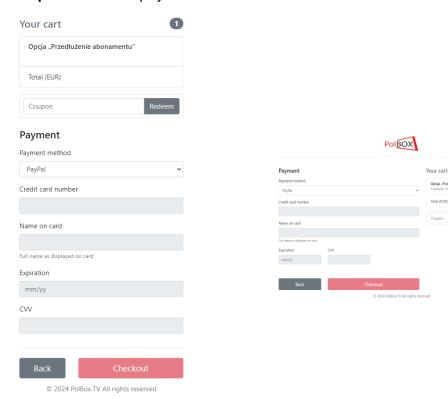
Note: Make sure your device is connected to the internet to complete the payment process.

Step 6: Make sure the subscription details are correct, select the subscription extension duration and tap **Extend**.

Using your mobile device to scan the QR code / Using a direct link in the browser.

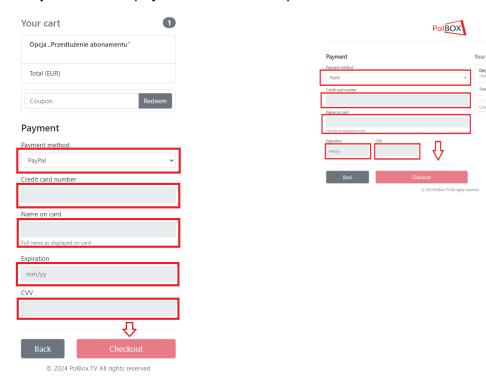


Step 7: Select the payment method.



Step 8: Enter the payment details as required for the selected method and tap **Checkout**.

0



Note: If you do not see the Extend option, it's currently unavailable. Please try again later or contact customer support for help.

